GRINDER SERIES

**GR 1.2** 

Single Hopper



## **GR** Series

The GR 1 single hopper coffee grinder is portion controlled so you grind only the amount you need. Grind a small, medium or large batch with the touch of a button. The GR 1's powerful .5 Hp motor and precision slice grinding discs help deliver uniform grind profiles. Grind directly into the brew basket to make grinding and brewing coffee quick and easy.



**Control Panel** is programmable and serviceable from the front.



**Hopper** has a generous 15-pound capacity, which means less time filling it.



**Grinder Platform** holds all FETCO® XTS™, EXTRACTOR® and 5000 series brew baskets. Grind directly into filter paper for larger models.



## **Technical Specifications**

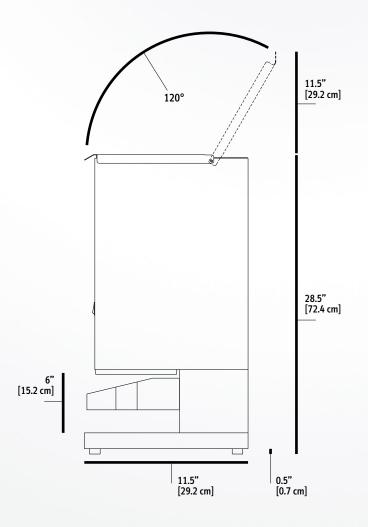
## **Electrical Configuration**

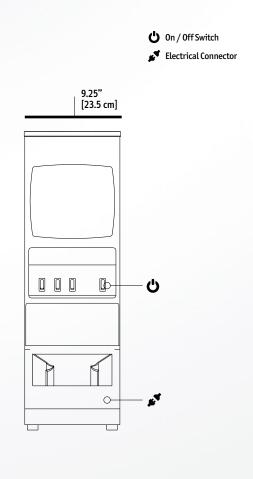
Configuration Code	Motor Power	Voltage	Phase	Wires	KW	Electrical Connection	Max Amp Draw	Hopper Capacity Pounds [Kilos]	Grind Rate (Medium) Ounces[Grams]/Minute
G01012	0.5Hp	120	1	2+G	0.37	Cord and plug	5.7	1x15 [6.8]	18 [510]

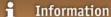
Brew basket sold separately.

## 4 Measurements

Height Depth **Empty Weight Shipping Weight Shipping Dimensions:** 31" x 12" x 19" [78.7 x 30.5 x 48.3 cm] 28½" [72.4 cm] 9¼" [23.5 cm] | 11½" [29.2 cm] 50 lbs [22.7 kg] 65 lbs [29.5 kg]







(I), (II)





Food Equipment Technologies Co. 600 Rose Road Lake Zurich, IL 60047 **USA** 



847.719.3001



